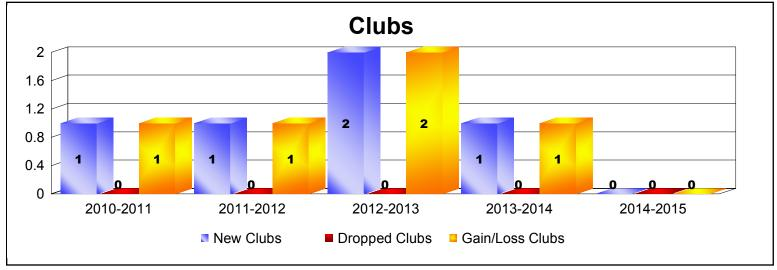
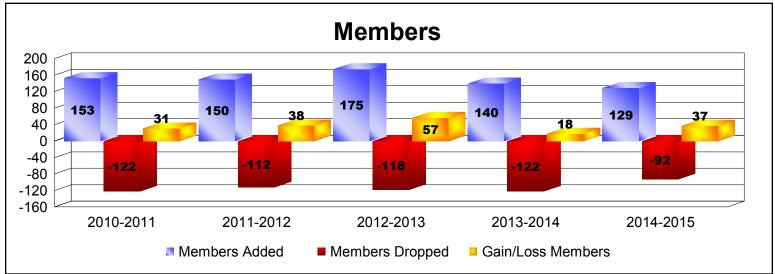
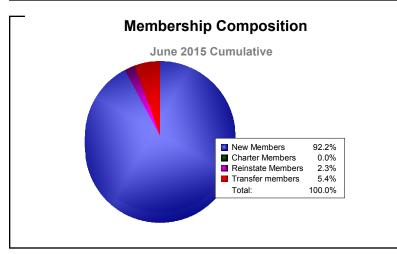
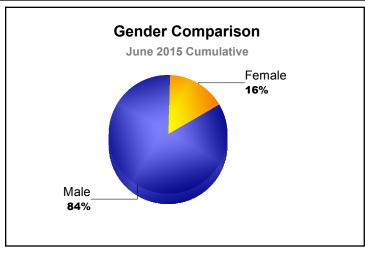
District 111RS As of June 2015 Cumulative

Year	New Clubs	Dropped Clubs	Gain/ Loss Clubs	New Members	Charter Members	Reinstate Members	Transfer Members	Total Member Added	Total Members Dropped	Gain/ Loss Members
2010-2011	1	0	1	109	27	7	10	153	-122	31
2011-2012	1	0	1	106	29	2	13	150	-112	38
2012-2013	2	0	2	110	55	1	9	175	-118	57
2013-2014	1	0	1	105	22	1	12	140	-122	18
2014-2015	0	0	0	119	0	3	7	129	-92	37
Average	1	0	1	110	27	3	10	149	-113	36









MBR0065 Page 1 of 1 7/23/2015 9:11:02AM